

# Messy Play activity sheet guidance

## **ACTIVITY 73**

# Description of activity

Football Kit Designing

#### Instructions

Use one of the templates issued let the children's imagine run and let them design these as bright colour or as crazy as possible. Try to make a story, get them to imagine they are part of the world cup and this is the most important game what would be their ideal kit.

### **Equipment required**

Football Kit template, Football Boots template, colouring pens / pencils, different colour paints, paint brushes.

#### **EYFS** benefits

Creative activity for art and design, what's better than creating your own special football kit and boots, name your team and pick their colours. They could also draw the kit of their favourite team and discuss this with them, ask them why they chose the colours and the name they chose.

Hand eye co-ordination


Arts and Design

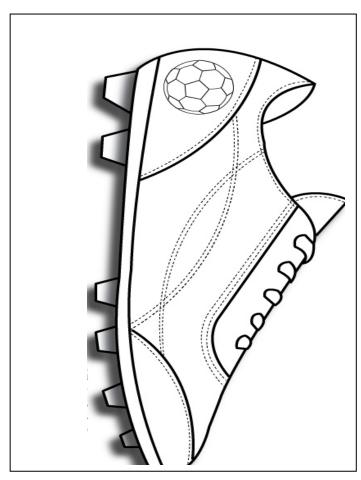
Communication and Language

Personal and social development


Personal, social and emotional	YES
Physical development	
Communication and language	YES
Mathematics	
Understanding the world	
Literacy	
Arts and design	YES

Examples





# Colour the Football Kit!



Design the best boot ever to play this all important match! Imagine you have been chosen to play for your favourite team in this year's World Cup!

